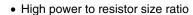
Vishay Dale



Power Metal Strip[®] Meter Shunt Resistor, Very Low Value (down to 0.00016 Ω)



FEATURES





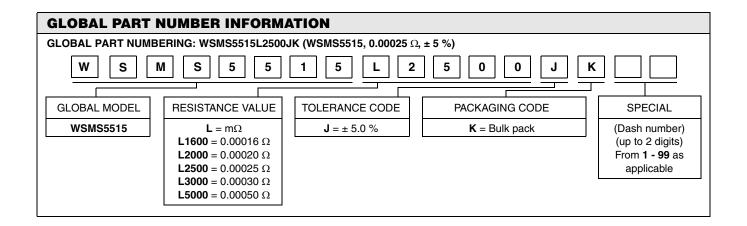
- 4-Terminal (Kelvin) connection design
- Proprietary processing technique produces extremely low resistance values

RoHS COMPLIANT

- All welded construction
- RoHS compliant, lead (Pb)-free construction
- Very low inductance (< 0.5 nH)
- Excellent frequency response to 50 MHz
- Low thermal EMF (< 3 μV/°C)

STANDARD ELECTRICAL SPECIFICATIONS					
GLOBAL MODEL	POWER RATING P _{70°C} W	TOLERANCE %	RESISTANCE VALUE AVAILABLE $\mu\Omega$	WEIGHT (Typical) g	
WSMS5515	3.0	5.0	160, 200, 250, 300, 500	7.8	

TECHNICAL SPECIFICATIONS					
PARAMETER	UNIT	RESISTOR CHARACTERISTICS			
Temperature Coefficient	ppm/°C	160 μ Ω , 200 μ Ω and 250 μ Ω = ± 225 300 μ Ω and 500 μ Ω = ± 175			
Operating Temperature Range	°C	- 65 to + 170			
Maximum Current Rating	A	$(P/R)^{1/2}$			



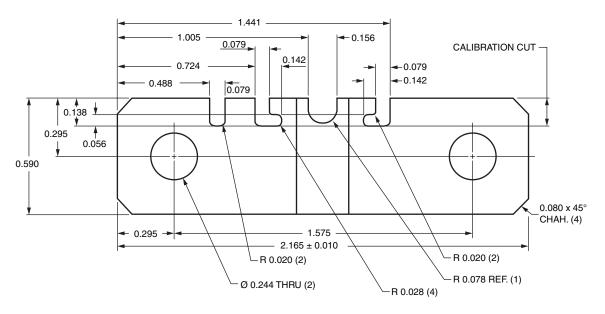
www.vishay.com

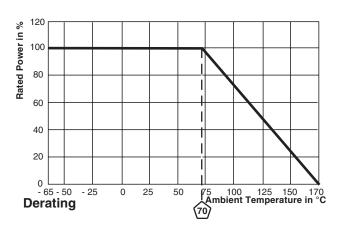


Power Metal Strip[®] Meter Shunt Resistor, Very Low Value (down to 0.00016 Ω)

Vishay Dale

DIMENSIONS in inches





TOLERANCES ON DECIMALS XXX ± 0.005

RESISTANCE VALUE (μΩ)	RESISTOR THICKNESS (inches)	ELEMENT MATERIAL
160	0.051	Mn-Cu
200	0.051	Mn-Cu
250	0.033	Mn-Cu
300	0.033	Mn-Cu
500	0.059	Fe-Cr

PERFORMANCE				
TEST	CONDITIONS OF TEST			
Thermal Shock	- 55 °C to + 150 °C, 1000 cycles, 15 min at each extreme	± 0.5 % ΔR		
Short Time Overload	5 x rated power for 5 s	± 0.5 % ΔR		
Low Temperature Operation	- 65 °C for 45 min	± 0.5 % ΔR		
High Temperature Exposure	1000 h at + 170 °C	± 1.0 % ΔR		
Bias Humidity	+ 85 °C, 85 % RH, 10 % Bias, 1000 h	± 0.5 % ΔR		
Mechanical Shock	100 g's for 6 ms, 5 pulses	± 0.5 % ΔR		
Vibration	Frequency varied 10 to 2000 Hz in 1 min, 3 directions, 12 h	± 0.5 % ΔR		
Load Life	1000 h at + 70 °C, 1.5 h "ON", 0.5 h "OFF"	± 1.0 % ΔR		
Moisture Resistance	MIL-STD-202, Method 106, 0 % power, 7b not required	± 0.5 % ΔR		



Vishay

Disclaimer

All product specifications and data are subject to change without notice.

Vishay Intertechnology, Inc., its affiliates, agents, and employees, and all persons acting on its or their behalf (collectively, "Vishay"), disclaim any and all liability for any errors, inaccuracies or incompleteness contained herein or in any other disclosure relating to any product.

Vishay disclaims any and all liability arising out of the use or application of any product described herein or of any information provided herein to the maximum extent permitted by law. The product specifications do not expand or otherwise modify Vishay's terms and conditions of purchase, including but not limited to the warranty expressed therein, which apply to these products.

No license, express or implied, by estoppel or otherwise, to any intellectual property rights is granted by this document or by any conduct of Vishay.

The products shown herein are not designed for use in medical, life-saving, or life-sustaining applications unless otherwise expressly indicated. Customers using or selling Vishay products not expressly indicated for use in such applications do so entirely at their own risk and agree to fully indemnify Vishay for any damages arising or resulting from such use or sale. Please contact authorized Vishay personnel to obtain written terms and conditions regarding products designed for such applications.

Product names and markings noted herein may be trademarks of their respective owners.

Revision: 18-Jul-08

Document Number: 91000 www.vishay.com